

## DISTRIBUTION DESIGN CATALOGUE Section 16

**UM – Unmetered Supply** 

HPC-1DC-07-0016-2014

For application to
Horizon Power
Electricity Distribution Networks



Document Control				
Rev 7 Author	Name:	Andrew Nguyen		
	Position:	Standards Engineer		
Reviewed	Name:	Mondli Moyo		
	Position:	Standards Engineer		
Endorsed By	Name:	Johnathan Choi		
	Position:	Standards and Plant Manager		
Approved By	Name:	Victor Cheng		
	Position:	Manager Engineering and Project Services		
Date Created/Last Updated		19 August 2022		
Review Frequency **		Annually		
Next Review Date **		19 August 2023		

<sup>\*\*</sup> Frequency period is dependent upon circumstances— maximum is 5 years from last issue, review, or revision whichever is the latest. If left blank, the default shall be 1 year unless otherwise specified.

Revision Control			
Revision	Revision Date Description		
7	19/08/2022	No update required	

## Refer to Appendix A for Full Revision History.

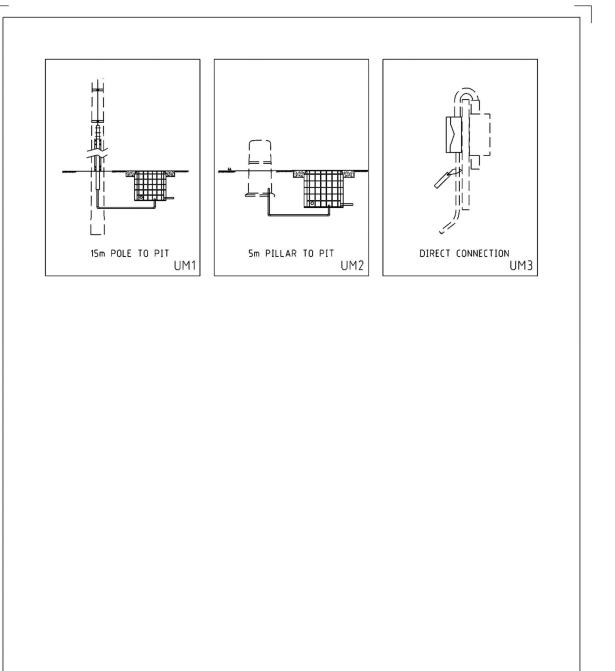
STAKEHOLDERS  The following positions shall be consulted if an update or review is required:	NOTIFICATION LIST  The following positions shall be notified of any authorised change:
Asset Managers	Field Practice Coordinators
Works Delivery Managers	Logistics Manager
Asset Service Delivery Managers	EPCM Contracts Manager



## **UNMETERED SUPPLY LIST**

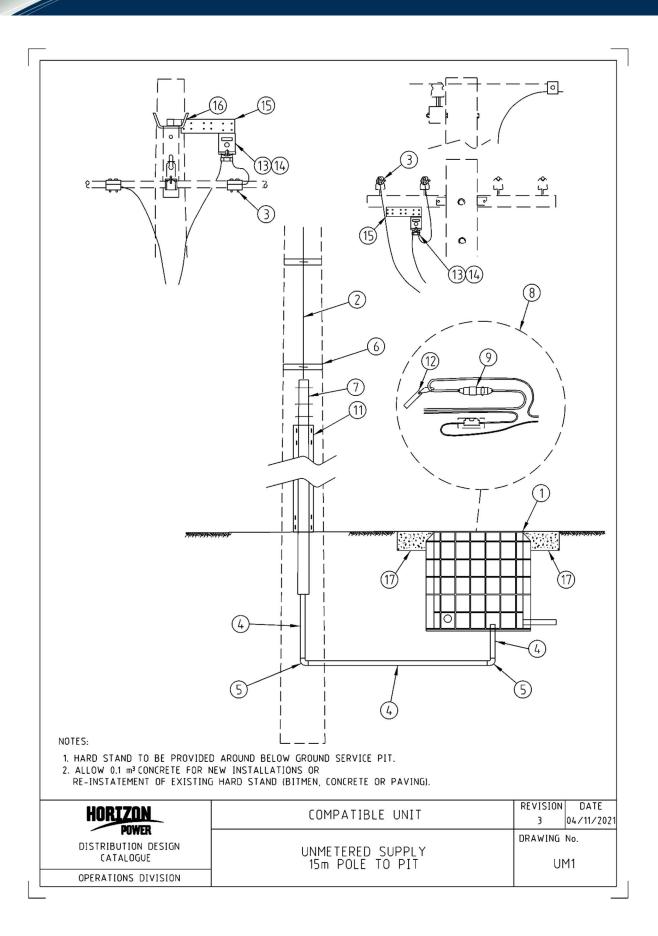
CU	CU DESCRIPTION
<u>UM1 10AL</u>	< 15 m pole to pit – aluminum conductor
<u>UM1 10CU</u>	< 15 m pole to pit – copper conductor
UM1 10ABC	< 15 m pole to pit – ABC cable
<u>UM2 10</u>	< 5 m pillar to pit
UM3 R	Direct connection – install red spot and fit fuse





UODT70N	COMPATIBLE UNIT	REVISION	DATE	
HORIZON	COMPATIBLE UNIT	4	28/10/2021	
POWER DISTRIBUTION DESIGN		DRAWING	No.	
CATALOGUE	UM COMPATIBLE UNITS	UM I	NDEX	
OPERATIONS DIVISION				







CU	CU DESCRIPTION
UM1_10AL	<15 m pole to pit – aluminum conductor

ITEM Number	STOCK NUMBER	DESCRIPTION	QTY RQD	Unit of Measure	REMARKS
1	FB0051	Below Ground Service Pit	1	ea	
1	FBH0052	Puk	1	ea	
2	EE2559	1C, 16 mm <sup>2</sup> stranded copper 0.6/1kV	15	mtr	
3	FC0110	Clamp, bi-metal service tee connector	2	ea	
4	GC0022	Conduit heavy-duty PVC 25 mm, 4 m long, orange	3	lg	
5	GC0477	Conduit bend PVC 25 mm, 90 degrees, orange	2	ea	
6		Bandit Strap	2	ea	Truck Item
7	GC7842	Conduit PVC 25 mm, 4 m long, grey	2	lg	
8	FE0110	Fuse holder kit	1	kit	
8	FE0032	Heat shrink glove	2	ea	
8	FE0071	Insulation sleeving black	4	mtr	
9	GF2102	Fuse, 20 Amp	1	ea	
11	HT6320	Cable protector steel, galvanised channel	1	ea	
12	CZ0307	Unmetered Supply Warning Label	1	ea	
13	GF1801	Fuse Holder 100A	1	ea	
14	GF1940	Fuse 32A	1	ea	
15	CB3054	Flowline Mounting Bracket	1	ea	
17		Note: 0.1 m³ of concrete required for new installation or re-instatement of existing hard stand			



cu	CU DESCRIPTION
UM1_10CU	<15 m pole to pit – copper conductor

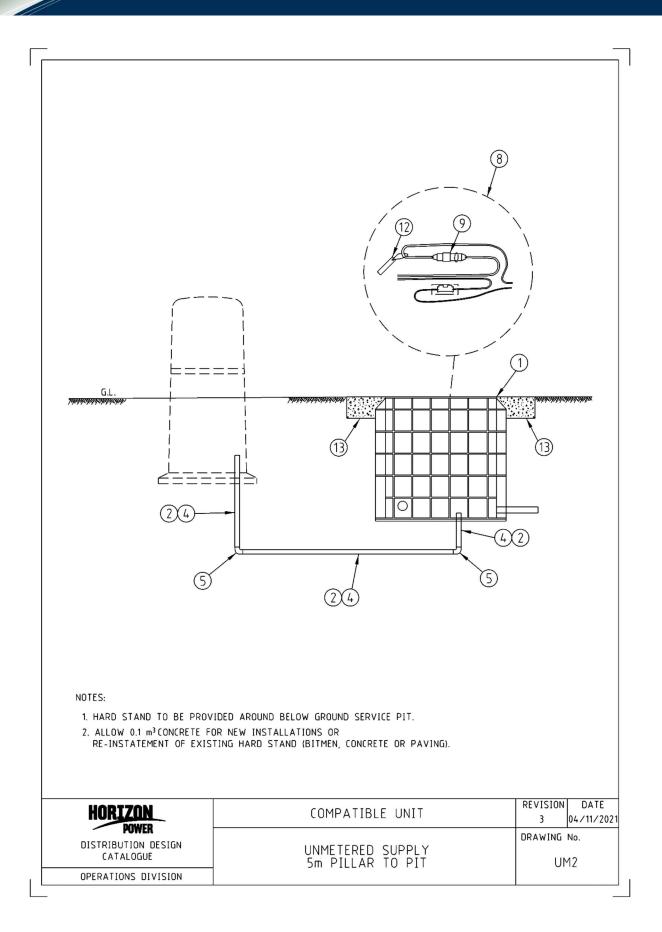
ITEM Number	STOCK Number	DESCRIPTION	QTY RQD	Unit of Measure	REMARKS
1	FB0051	Below Ground Service Pit	1	ea	
1	FBH0052	Puk	1	ea	
2	EE2559	1C, 16 mm <sup>2</sup> stranded copper 0.6/1kV	15	mtr	
3	CC0130	Parallel-groove clamp Cu-Cu	2	ea	
4	GC0022	Conduit heavy-duty PVC 25 mm, 4 m long, orange	3	lg	
5	GC0477	Conduit bend PVC 25 mm, 90 degrees, orange	2	ea	
6		Bandit Strap	2	ea	Truck Item
7	GC7842	Conduit PVC 25 mm, 4 m long, grey	2	lg	
8	FE0110	Fuse holder kit	1	kit	
8	FE0032	Heat shrink glove	2	ea	
8	FE0071	Insulation sleeving black	4	mtr	
9	GF2102	Fuse, 20 Amp	1	ea	
11	HT6320	Cable protector steel, galvanised channel	1	ea	
12	CZ0307	Unmetered Supply Warning Label	1	ea	
13	GF1801	Fuse Holder 100A	1	ea	
14	GF1940	Fuse 32A	1	ea	
15	CB3054	Flowline Mounting Bracket	1	ea	
17		Note: 0.1 m³ of concrete required for new installation or re-instatement of existing hard stand			



cu	CU DESCRIPTION
UM1_10ABC	<15 m pole to pit – ABC cable

ITEM Number	STOCK NUMBER	DESCRIPTION	QTY RQD	Unit of Measure	REMARKS
1	FB0051	Below Ground Service Pit	1	ea	
1	FBH0052	Puk	1	ea	
2	EE2559	1C, 16 mm <sup>2</sup> stranded copper 0.6/1kV	15	mtr	
3		Select from CN68	2	ea	Max 2 cables
4	GC0022	Conduit heavy-duty PVC 25 mm, 4 m long, orange	3	lg	
5	GC0477	Conduit bend PVC 25 mm, 90 degrees, orange	2	ea	
6		Bandit Strap	2	ea	Truck Item
7	GC7842	Conduit PVC 25 mm, 4 m long, grey	2	lg	
8	FE0110	Fuse holder kit	1	kit	
8	FE0032	Heat shrink glove	2	ea	
8	FE0071	Insulation sleeving black	4	mtr	
9	GF2102	Fuse, 20 Amp	1	ea	
11	HT6320	Cable protector steel, galvanised channel	1	ea	
12	CZ0307	Unmetered Supply Warning Label	1	ea	
13	GF1801	Fuse Holder 100A	1	ea	
14	GF1940	Fuse 32A	1	ea	
15	CB3054	Flowline Mounting Bracket	1	ea	
16	CB3019	Mounting Bracket	1	ea	
17		Note: 0.1 m³ of concrete required for new installation or re-instatement of existing hard stand			



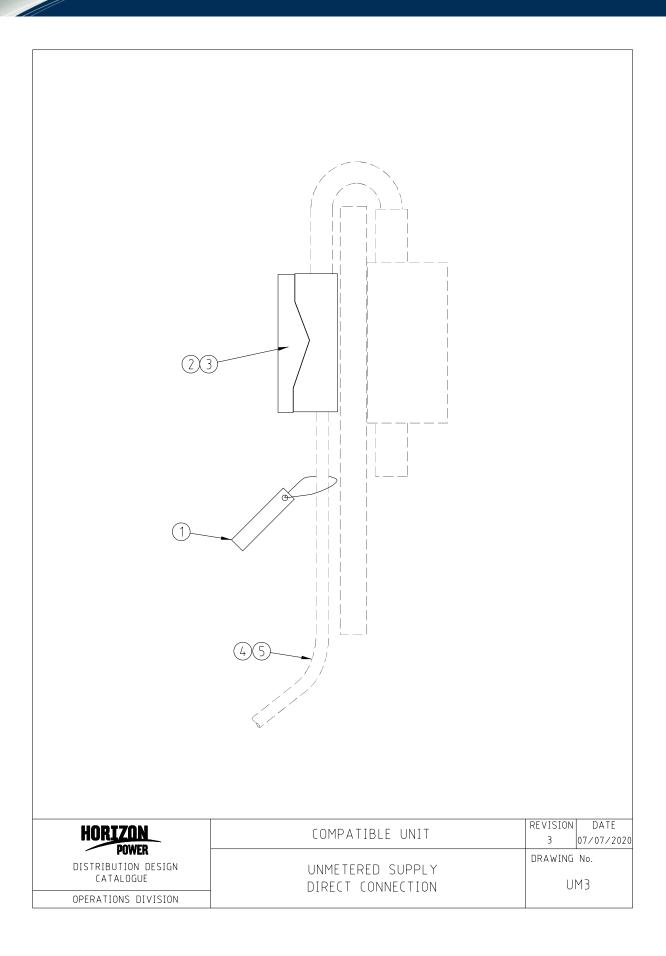




CU	CU DESCRIPTION
UM2_10	<5 m pillar to pit

ITEM NUMBER	STOCK Number	DESCRIPTION	QTY RQD	UNIT OF MEASURE	REMARKS
1	FB0051	Below Ground Service Pit	1	ea	
1	FBH0052	Puk	1	ea	
2	EE2559	1C, 16 mm² stranded copper 0.6/1kV	5	mtr	
4	GC0022	Conduit heavy-duty PVC 25 mm, 4 m long, orange	3	lg	
5	GC0477	Conduit bend PVC 25 mm, 90 degrees, orange	2	ea	
8	FE0110	Fuse holder kit	1	kit	
8	FE0032	Heat shrink glove	2	ea	
8	FE0071	Insulation sleeving black	1	mtr	
9	GF2102	Fuse, 20 Amp	1	ea	
12	CZ0307	Unmetered Supply Warning Label	1	ea	
13		Note: 0.1 m³ of concrete required for new installation or re-instatement of existing hard stand			







cu	CU DESCRIPTION
UM3_R	Direct Connection to Pillar – install red spot and fit fuse

ITEM Number	STOCK Number	DESCRIPTION	QTY RQD	UNIT OF MEASURE	REMARKS
1	CZ0307	Unmetered Supply Warning Label	1	ea	
2	GF0917	Red spot fuse, 20 Amp	1	ea	
3	GF0121	Red spot fuse holder	1	ea	
4	FE0032	2 finger heat shrink glove	1	ea	
5	FE0071	Heat shrink tubing	1	mtr	



## APPENDIX A - REVISION INFORMATION

(Informative) Horizon Power has endeavoured to provide standards of the highest quality and would appreciate notification if any errors are found or even queries raised.

Each Standard makes use of its own comment sheet which is maintained throughout the life of the standard, which lists all comments made by stakeholders regarding the standard.

The document **DM# 2152321** can be used to record any errors or queries found in or pertaining to this standard, which can then be addressed whenever the standard gets reviewed.

Date	Rev No.	Notes
	0	Western Power Supplied
01/07/2009	1	Original Horizon Power issue
02/01/2012	2	Change of Document Control
21/01/2014	3	UM Index Drawing moved after Index List  UM3_NR Drawing and Item list removed from Index List  UM1 Drawing  Item (6) removed  UM1_10AL / 10CU / 10ABC Lists  Item (6) removed  UM2_10 List  Item (8) FE0032 – heat shrink glove added  Item (8) FE0071 – insulation sleeving black added  UM3_NR List removed
29/08/2018	4	UM Index and Index Drawing updated to include UM4 UM4 Drawing added UM4_AL, UM4_CU, UM4_ABC95 & UM4_ABC150 Lists added
20/05/2021	5	Removed GF2103 and Replaced GF2101 with GF2102 for:



		• UM4_ABC150		
		CC0079 – changed to Select from CN68:		
		• UM1_10ABC		
		Added Bandit Strap to Lists:		
		<ul><li>UM1_10AL</li><li>UM1_10CU</li><li>UM1_10ABC</li></ul>		
		Replace CZ0312 with FB0051		
		<ul> <li>UM1_10AL</li> <li>UM1_10CU</li> <li>UM1_10ABC</li> <li>UM2_10</li> </ul>		
		Added FBH0052 to Lists:		
		<ul> <li>UM1_10AL</li> <li>UM1_10CU</li> <li>UM1_10ABC</li> <li>UM2_10</li> </ul>		
		Added GF1801 to Lists:		
		<ul><li>UM1_10AL</li><li>UM1_10CU</li><li>UM1_10ABC</li></ul>		
		Added GF1940 to Lists:		
		<ul><li> UM1_10AL</li><li> UM1_10CU</li><li> UM1_10ABC</li></ul>		
		Added CB3054 to Lists:		
		<ul><li> UM1_10AL</li><li> UM1_10CU</li><li> UM1_10ABC</li></ul>		
4/11/2021	6	Update UM1 and UM2 drawings showing bottom entry of service cable to BGSP		
		Added Note: 0.1m3 of concrete required for new installation or re-instatement of existing hard stand to:		
		<ul> <li>UM1_10AL</li> <li>UM1_10CU</li> <li>UM1_10ABC</li> <li>UM2_10</li> </ul>		
19/08/2022	7	No update required		