



DISTRIBUTION CONSTRUCTION STANDARDS Part 11

Date Published: 4 April 2023

X - MAINTENANCE

For application to
Horizon Power
Electricity Distribution Networks

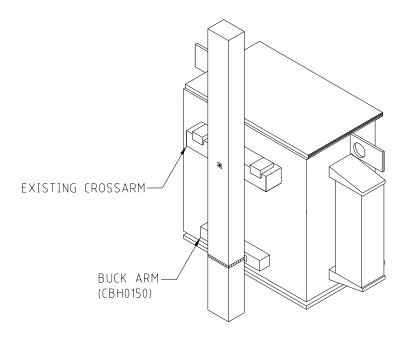
Uncontrolled document when printed. Refer Online for latest version.

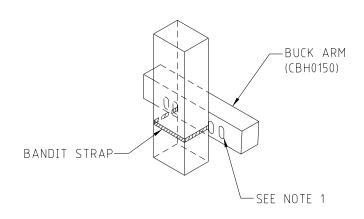
PROTECTED



Part 11 – Maintenance – Drawing Register

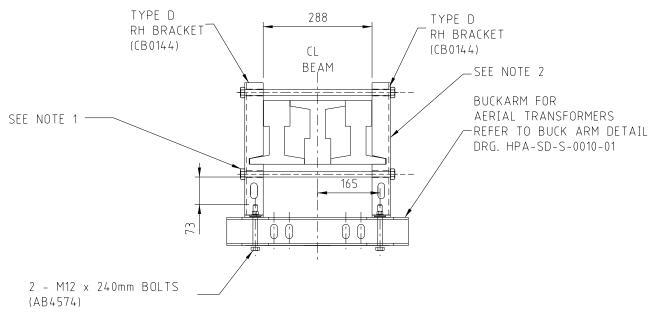
Number	Description
<u>X001</u>	Buck Arm For Legacy Transformers
X001-1	Transformer Buck Arm Web Mounted Double Box Rail Pole
X002-1	Box Rail Pole Transformer Crossarm Bracket Installation Detail
<u>X002-2</u>	Box Rail Pole Web Mounted HV Intermediate 2.4m Non-Unitised Crossarm (No Stay)
<u>X002-3</u>	Box Rail Pole Web Mounted HV Termination 2m Termination Crossarm with Stay
<u>X002-4</u>	Box Rail Pole Web Mounted HV Intermediate 2.4m Non- Unitised Crossarm (No Stay)
<u>X002-5</u>	Double Box Rail Pole Web Mounted HV Intermediate 2.4m Non- Unitised Crossarm (No Stay)
<u>X005-1</u>	Wood Pole – Bonding – Intermediate
<u>X005-2</u>	Wood Pole – Bonding - Strain
<u>X005-3</u>	Wood Pole - 3 Phase Intermediate Double Cross-Arm
<u>X005-4</u>	Wood Pole - Horizontal Termination Anti Swan Cross-Arm
<u>X005-5</u>	Running Disc Angle or Vertical Termination
<u>X005-6</u>	Running Disc Angle or Vertical Termination (1200mm Spacing)
<u>X006-1</u>	Earthing for Wood Pole
<u>X007-1</u>	Three Phase Intermediate Reactor Open Aerial



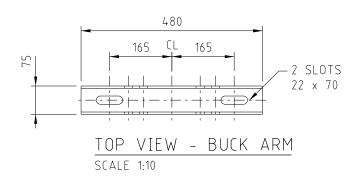


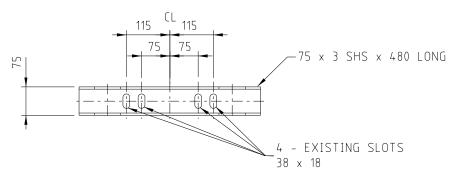
- 1. USE APPROPRIATE SLOTS FOR POLE SIZE.
- 2. BUCK ARM IS REQUIRED BASED ON TRANSFORMER DESIGN TO ENSURE TRANSFORMER IS VERTICAL AGAINST POLE.

HORIZON	MAINTENANCE DDANING	REVISION	DATE
POWER	MAINTENANCE DRAWING	А	06/08/2020
	BUCK ARM	DRAWING	No.
DISTRIBUTION CONSTRUCTION STANDARDS	DOCK AKIT		
STANDARUS	FOR LEGACY TRANSFORMERS	X 0	001
OPERATIONS DIVISION	IUR LLUACI IRANSFURMERS		



BOX RAIL POLE
SCALE 1:10



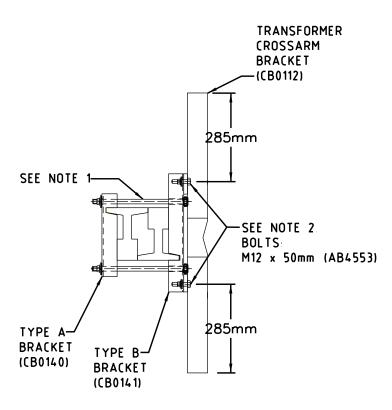


FRONT VIEW - BUCK ARM SCALE 1:10

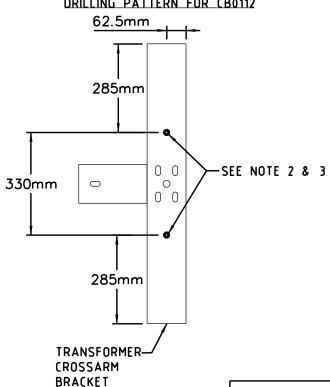
NOTES:
1. SEE BRACKET BOLT TABLE FOR SIZES.
2. BRACKET DETAIL REFER TO DRG HPA-SD-S-0008-02

В	SR A	4 C K E	ET E	30L	T	TABL	.E
POLE		RAIL	TYPE		ВС	LT	STOCKS
SINGLE BO	x [1191	_B	M20	Х	300mm	AB4687
RAIL		132	LB	M20	Χ	325mm	AB4689
		136	LB	M20	Х	350mm	AB4691
DOUBLE BO	X	1191	_B	M20	X	450mm	AB4699
NAIL		1361	LB	M20	Х	450mm	AB4699

HORIZON	MAINTENIANCE DDAWING	REVISION	DATE
POWER	MAINTENANCE DRAWING	А	10/03/2023
PUWER DISTRIBUTION CONSTRUCTION	DOUBLE BOX RAIL POLE	DRAWING	No.
STANDARDS	WEB MOUNTED TRANSFORMER BUCK ARM	×0	01-1
OPERATIONS DIVISION	i 		



DRILLING PATTERN FOR CB0112



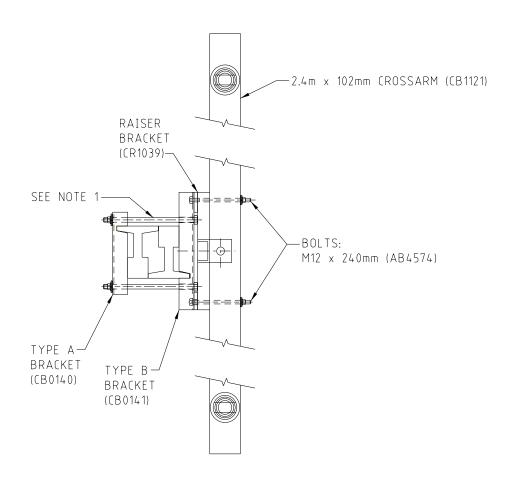
- 1. SEE BRACKET BOLT TABLE FOR SIZES.
- 2. TWO HOLES (DIA. 14mm) TO BE DRILLED AS PER DRILLING PATTERN.

(CB0112)

3 DRILLED HOLES TO BE DE-BURRED AND PAINTED WITH GALVANISED PAINT.

BRA	CKET B	OLT TABLE	
POLE	RAIL TYPE	BOL T	STOCKS
SINGLE BOX	119LB	M20 x 300mm	AB4687
RAIL	132LB	M20 x 325mm	AB4689
	136LB	M20 x 350mm	AB4691
DOUBLE BOX	119LB	M20 x 450mm	AB4699
RAIL	136LB	M20 x 450mm	AB4699

UODT70N	MAINITENIANICE DDAYUNG	REVISION	DATE
HORIZON	MAINTENANCE DRAWING	A	22/02/2023
POWER	DOV DAIL DOLE	DRAWING	No.
DISTRIBUTION CONSTRUCTION	BOX RAIL POLE		
STANDARDS	TRANSFORMER CROSSARM BRACKET	X0	02-1
OPERATIONS DIVISION	INSTALLATION DETAIL		



	BR	A C K E	ET E	30L	Τ	TABL	. E
POLE		RAIL	TYPE		ВС)LT	STOCKS
SINGLE	ВОХ	1191	_B	M20	Х	300mm	AB4687
RAIL		132	LВ	M20	Х	325mm	AB4689
		136	LB	M20	Х	350mm	AB4691
DOUBLE RAII		1191	_B	M20	Х	450mm	AB4699
NAIL		1361	_B	M20	Х	450mm	AB4699

1. SEE BRACKET BOLT TABLE FOR SIZES.

HOR	IZON
	POWER

DISTRIBUTION CONSTRUCTION STANDARDS

OPERATIONS DIVISION

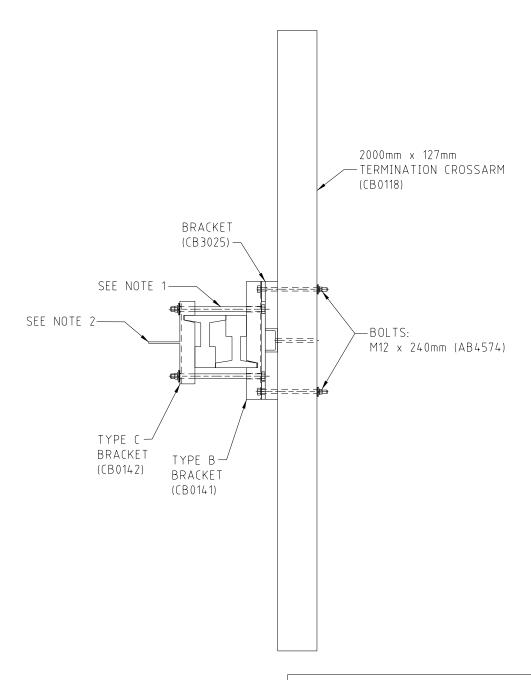
BOX RAIL POLE
WEB MOUNTED HV INTERMEDIATE
2.4m NON - UNITISED CROSSARM (NO STAY)

MAINTENANCE DRAWING

REVISION DATE
A 22/02/2023
DRAWING No.

1/000

X002-2



	BR	ACK	ET E	30L	Τ	TABL	. E
POLE		RAIL	TYPE		ВС)LT	STOCKS
SINGLE	ВОХ	119	LB	M20	X	300mm	AB4687
RAIL		132	?LB	M20	Х	325mm	AB4689
		136	LB	M20	Х	350mm	AB4691
DOUBLE RAIL		119	LB	M20	X	450mm	AB4699
RAIL		136	LB	M20	Х	450mm	AB4699

REVISION

DRAWING No.

X002 - 3

DATE

22/02/2023

NOTES:

1. SEE BRACKET BOLT TABLE FOR SIZES.

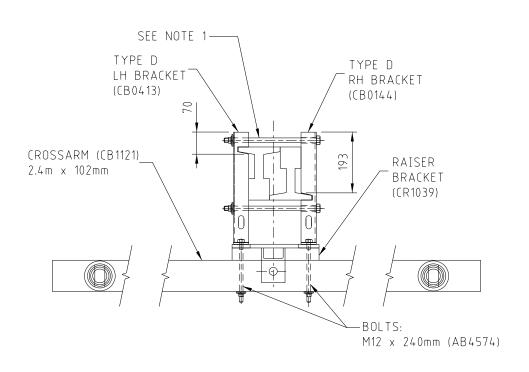
2. INSTALL STAY ON STAY ROPE LUG.

HORIZON POWER
DISTRIBUTION CONSTRUCTION STANDARDS

OPERATIONS DIVISION

	BOX RAIL POLE
	WEB MOUNTED HV TERMINATION
2 m	TERMINATION CROSSARM WITH STAY

MAINTENANCE DRAWING



	ACKET BOLT		TABLE				
POLE		RAIL	TYPE		ВС)LT	STOCKS
SINGLE	вох	119	LB	M20	X	300mm	AB4687
RAIL		132LB		M20	Χ	325mm	AB4689
		136	LB	M20	Χ	350mm	AB4691
DOUBLE RAIL	_	119	LB	M20	Х	450mm	AB4699
KAIL		136	LB	M20	Х	450mm	AB4699

<u>NOTES:</u>
1. SEE BRACKET BOLT TABLE FOR SIZES.

HOR	IZON
	POWER

DISTRIBUTION CONSTRUCTION STANDARDS

OPERATIONS DIVISION

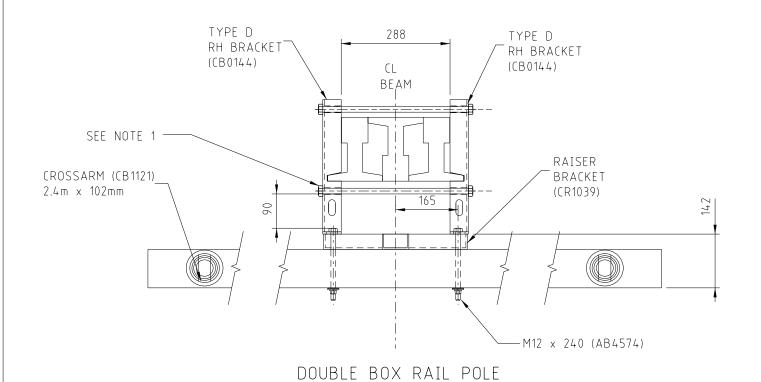
BOX RAIL POLE
WEB MOUNTED HV INTERMEDIATE
2.4m NON - UNITISED CROSSARM (NO STAY)

MAINTENANCE DRAWING

REVISION DATE
A 14/02/2023

DRAWING No.

X002-4



SCALE 1:10

POLE RAIL TYPE BOLT STOCKS SINGLE BOX 119LB M20 x 300mm AB4687 RAIL 132LB M20 x 325mm AB4689 136LB M20 x 350mm AB4691 DOUBLE BOX 119LB M20 x 450mm AB4699 RAIL 136LB M20 x 450mm AB4699

BRACKET

BOLT TABLE

REVISION

<u>X002-5</u>

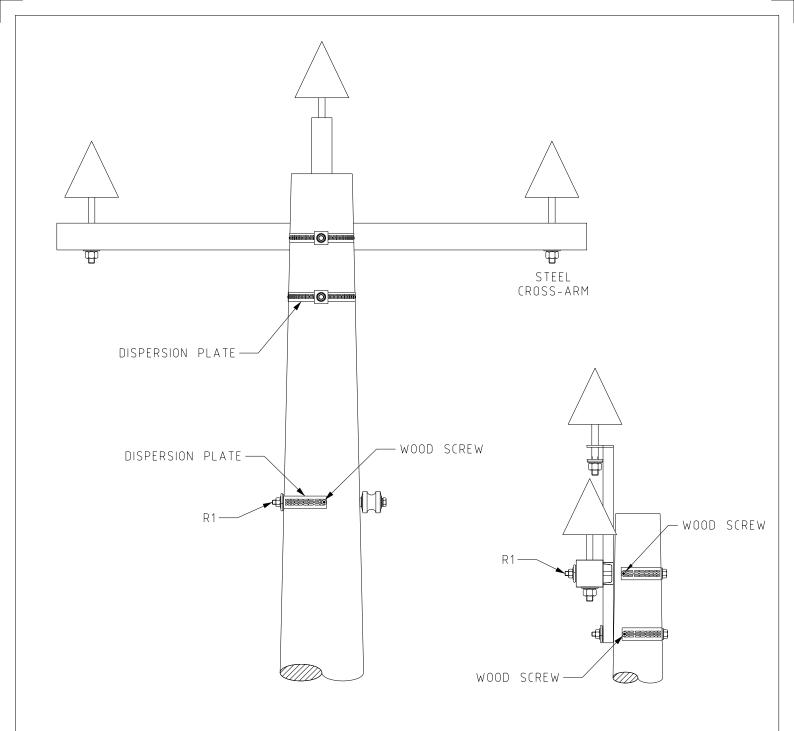
DATE 10/03/2023

NOTES:

1. SEE BRACKET BOLT TABLE FOR SIZES.

HORIZON POWER	
DISTRIBUTION CONSTRUCTION STANDARDS	
OPERATIONS DIVISION	

MAINITENIANICE DDALLING		
MAINTENANCE DRAWING	А	10/(
DOUBLE BOX RAIL POLE	DRAWING	No.
WEB MOUNTED HV INTERMEDIATE	$]$ $\times 0$	02_
<u> 2.4m NON - UNITISED (ROSSARM (NO STAY)</u>		<u> </u>



- 1. INSTALL A DISPERSION PLATE TO ALL BOLTS WHICH PASS THROUGH A WOOD SECTION OF A POLE INCLUDING STAYS & STREET LIGHTS.
- 2 MUST BE SECURED DIRECTLY OVER THE HOLE, IN DIRECT CONTACT WITH A SQUARE WASHER OR METAL CROSS-ARM.
- 3. USE WOOD SCREW FOR INSTALLATION OF DISPERSION PLATE END ONTO POLE.

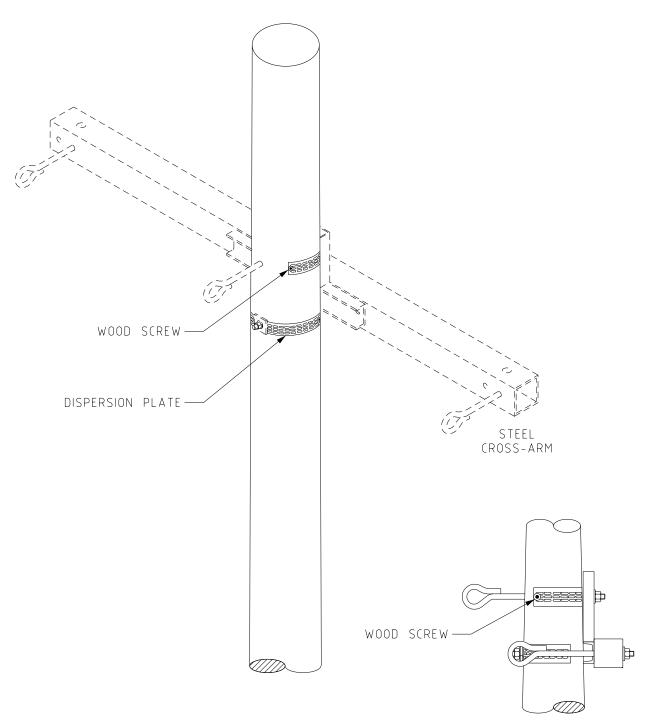
STOCK CODE	DESCRIPTION	TYPICAL APPLICATION
CE7541	DISPERSION PLATE	WOOD POLES
AS2512	WOOD SCREW 25mm LONG	HARD WOOD POLES
AS2513	WOOD SCREW 50mm LONG	SOFT WOOD POLES



DISTRIBUTION CONSTRUCTION STANDARDS

WOOD POLE BONDING - INTERMEDIATE REVISION DATE A 28/08/20

DRAWING No.



- 1. INSTALL A DISPERSION PLATE TO ALL BOLTS WHICH PASS THROUGH A WOOD SECTION OF A POLE INCLUDING STAYS & STREET LIGHTS.
- 2 MUST BE SECURED DIRECTLY OVER THE HOLE, IN DIRECT CONTACT WITH A SQUARE WASHER OR METAL CROSS-ARM.
- 3. USE WOOD SCREW FOR INSTALLATION OF DISPERSION PLATE END ONTO POLE.

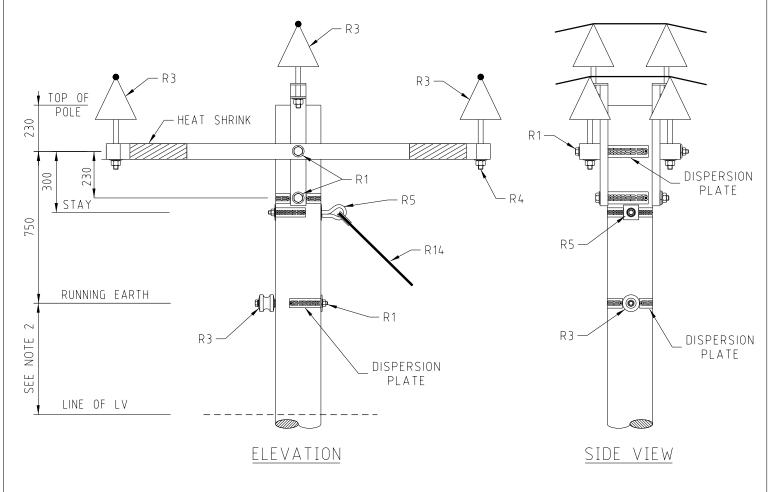
STOCK CODE	DESCRIPTION	TYPICAL APPLICATION		
CE7541	DISPERSION PLATE	WOOD POLES		
AS2512	WOOD SCREW 25mm LONG	HARD WOOD POLES		
AS2513	WOOD SCREW 50mm LONG	SOFT WOOD POLES		

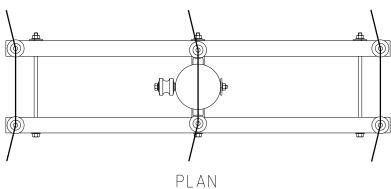


DISTRIBUTION CONSTRUCTION STANDARDS

WOOD POLE BONDING - STRAIN REVISION DATE
A 28/08/20

DRAWING No.





- 1. INSTALL A DISPERSION PLATE TO ALL BOLTS WHICH PASS THROUGH A WOOD SECTION OF A POLE.
- 2. TOP HOLE POSITION FOR LV ABC BRACKET MUST BE:
 - a. 440mm BELOW R/E FOR NON-AAAC RUNNING EARTH.
 - b. 800mm BELOW R/E FOR AAAC RUNNING EARTH.
- 3 USE GALVANISED WOOD SCREW FOR INSTALLATION OF DISPERSION PLATE END ONTO POLE.
 - a. 25mm LONG SCREW WITH NEO WASHER FOR HARD WOOD POLES
 - b. 50mm LONG SCREW WITH NEO WASHER FOR SOFT WOOD POLES
- 4. DISPERSION PLATE MUST BE SECURED DIRECTLY OVER THE HOLE, IN DIRECT CONTACT WITH A SQUARE WASHER OR METAL CROSS-ARM

STOCK CODE		DESCRIPTION				
CE7541		DISPERSION	PLATE			

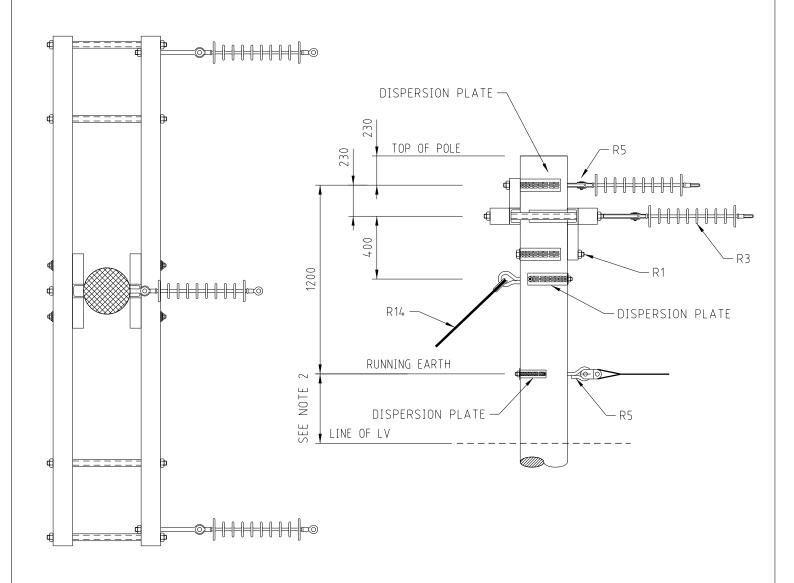
HORIZON POWER

DISTRIBUTION CONSTRUCTION STANDARDS

WOOD POLE
3 PHASE INTERMEDIATE
DOUBLE CROSS-ARM

REVISION DATE
A 08/10/2020

DRAWING No.



- 1. INSTALL A DISPERSION PLATE TO ALL BOLTS WHICH PASS THROUGH A WOOD SECTION OF A POLE.
- 2. TOP HOLE POSITION FOR LV ABC BRACKET MUST BE
 - a 440mm BELOW R/E FOR NON-AAAC RUNNING EARTH b. 800mm BELOW R/E FOR AAAC RUNNING EARTH.
 - HCC CALVANICED MOOD CODEM FOR INCTALLATION OF
- 3. USE GALVANISED WOOD SCREW FOR INSTALLATION OF DISPERSION PLATE END ONTO POLE.
 - a. 25mm LONG SCREW WITH NEO WASHER FOR HARD WOOD POLES
 - b 50mm LONG SCREW WITH NEO WASHER FOR SOFT WOOD POLES
- 4. DISPERSION PLATE MUST BE SECURED DIRECTLY OVER THE HOLE, IN DIRECT CONTACT WITH A SQUARE WASHER OR METAL CROSS-ARM.

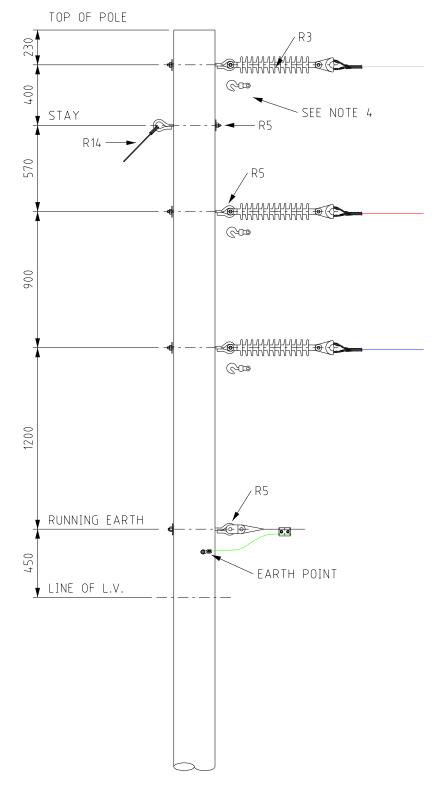
STOCK CODE	DESCRIPTION
CE7541	DISPERSION PLATE



DISTRIBUTION CONSTRUCTION STANDARDS

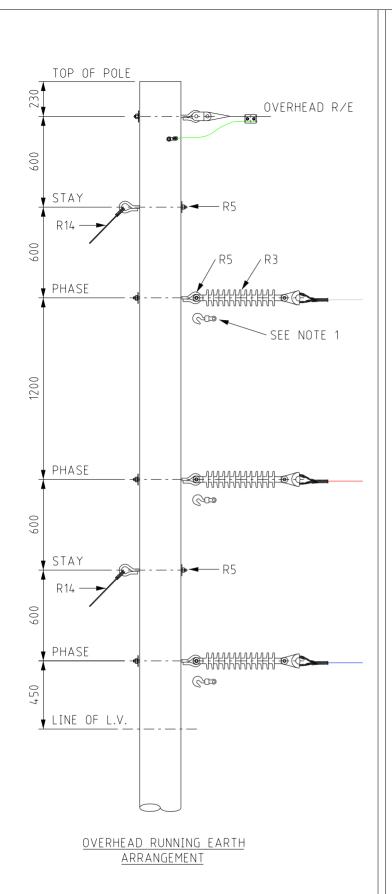
WOOD POLE HORIZONTAL TERMINATION ANTI SWAN CROSS-ARM

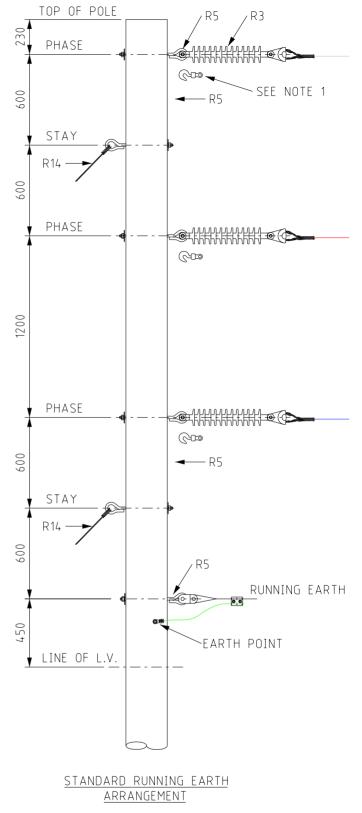
REVISION	DATE
А	08/10/2020
DRAWING	No.



- 1. FOR BAY LENGTHS LESS THAN 55m WITH R/E 12.5m POLE.
- 2. FOR BAY LENGTHS LESS THAN 80m ON A 12.5m POLE, X017 CONDUCTOR SPACINGS APPLY. ALL OTHER GROUND CLEARANCES ALSO APPLY.
- 3. FOR BAY LENGTHS OVER 80m USE 12.5m OR 14m POLE WITH 1200mm PHASE SPACING. ALL OTHER GROUND CLEARANCES STILL APPLY.
- 4. FOR RDA USE BALLHOOK AND SOCKET

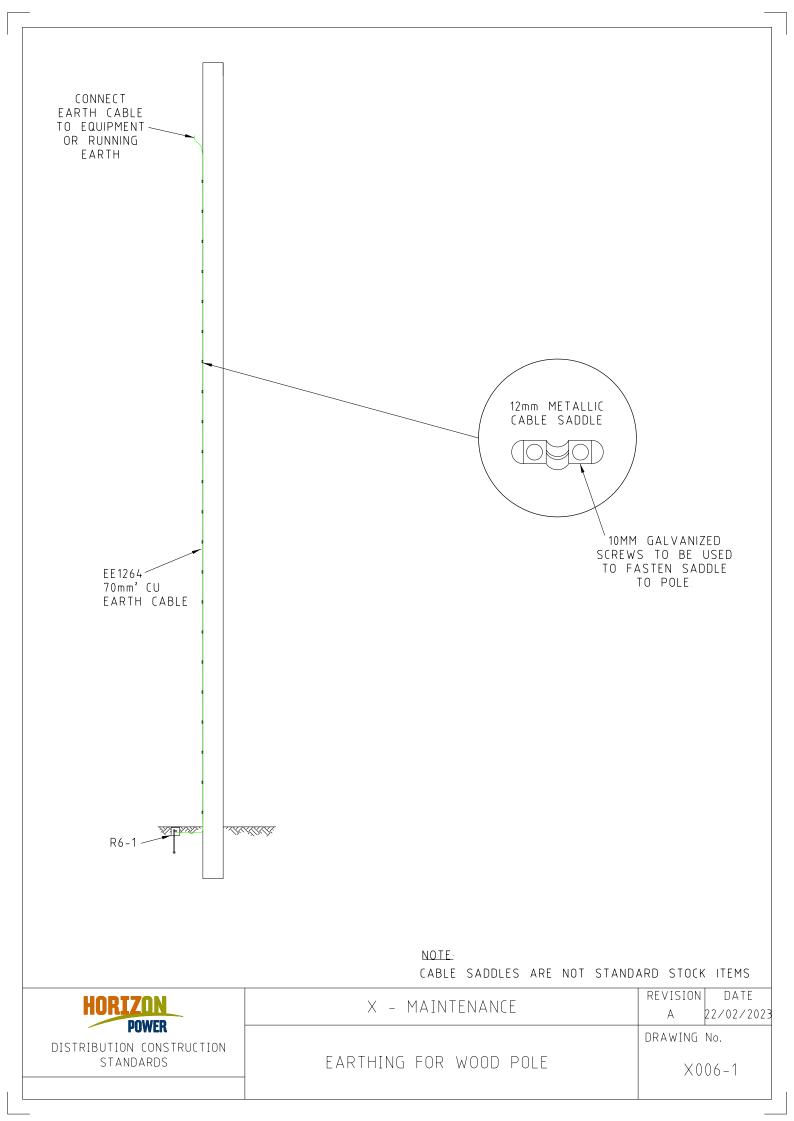
UODT70N	CIDUCIUDE 12 E		DATE
POWER	STRUCTURE - 12.5m	А	22/02/2023
	RUNNING DISC ANGLE	DRAWING No.	
DISTRIBUTION CONSTRUCTION STANDARDS	OR VERTICAL TERMINATION		05-5
OPERATIONS			

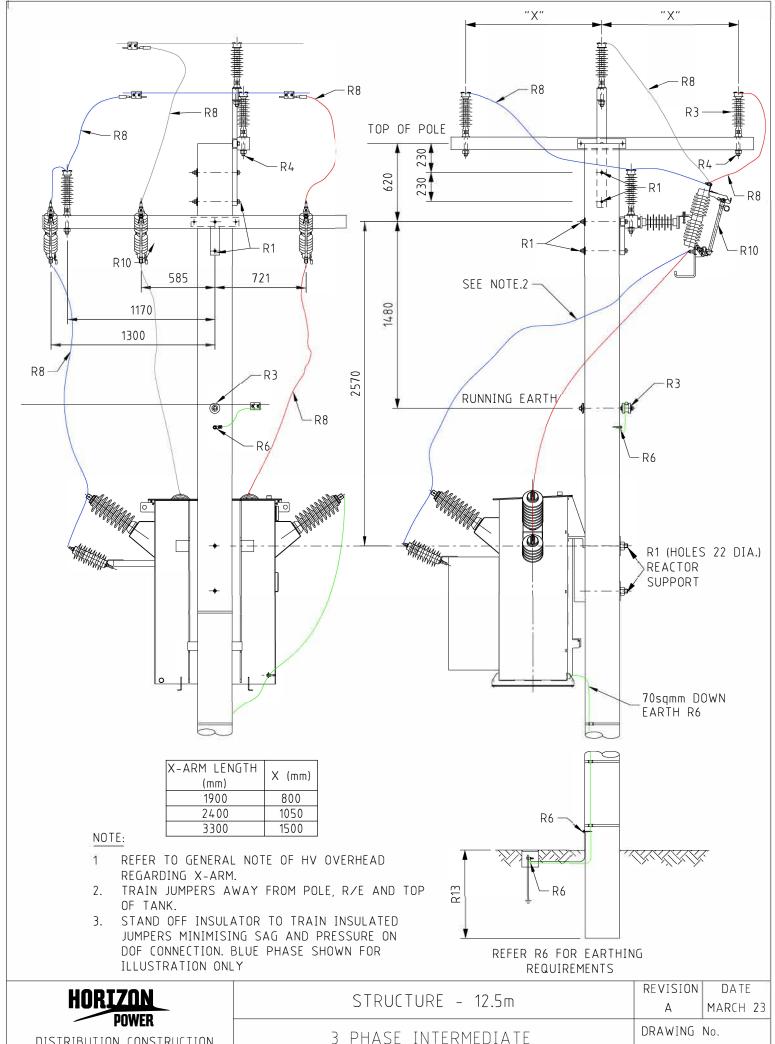




1. FOR RDA USE BALLHOOK AND SOCKET

UODTZON	CIDUCTURE 1/-	REVISION	DATE
HORIZON	STRUCTURE - 14m	A	22/02/2023
POWER	DUNNING DICC ANGLE	DRAWING	No.
DISTRIBUTION CONSTRUCTION STANDARDS	RUNNING DISC ANGLE OR VERTICAL TERMINATION		
STANDARDS		X00	05-6
OPERATIONS	(1200mm SPACING)		





DISTRIBUTION CONSTRUCTION STANDARDS

3 PHASE INTERMEDIATE REACTOR OPEN AERIAL

X007-1