
## **Distribution Construction Standards**

Part 09: M - Miscellaneous

HPC-5DM-07-0001-2014

Version: 5


Date of issue: 22/01/2025

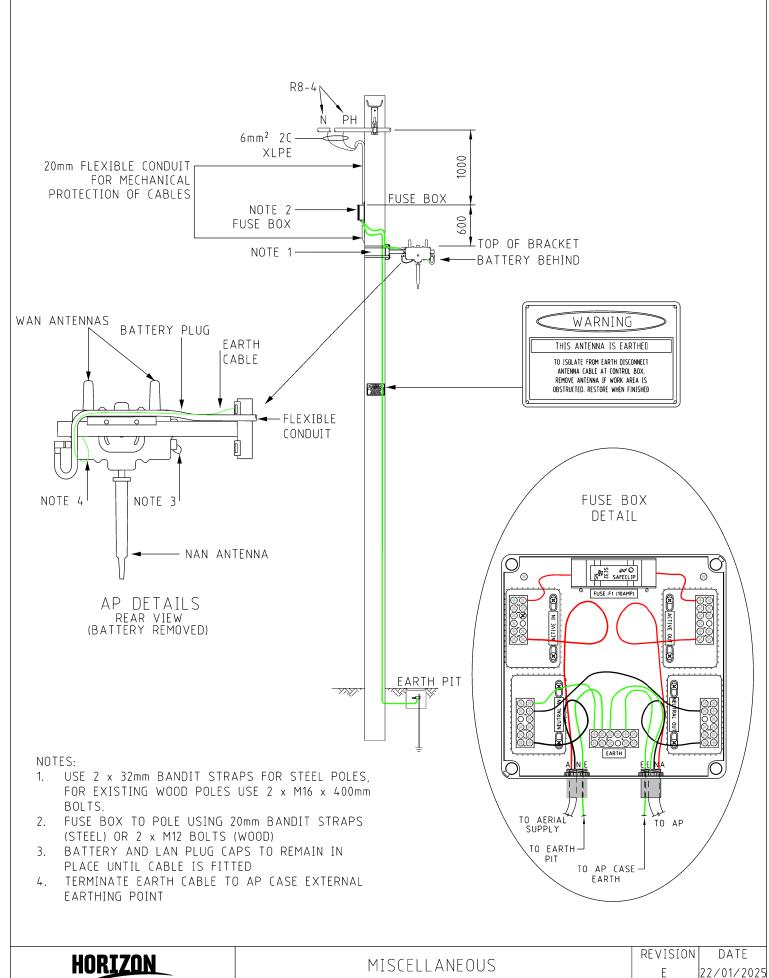




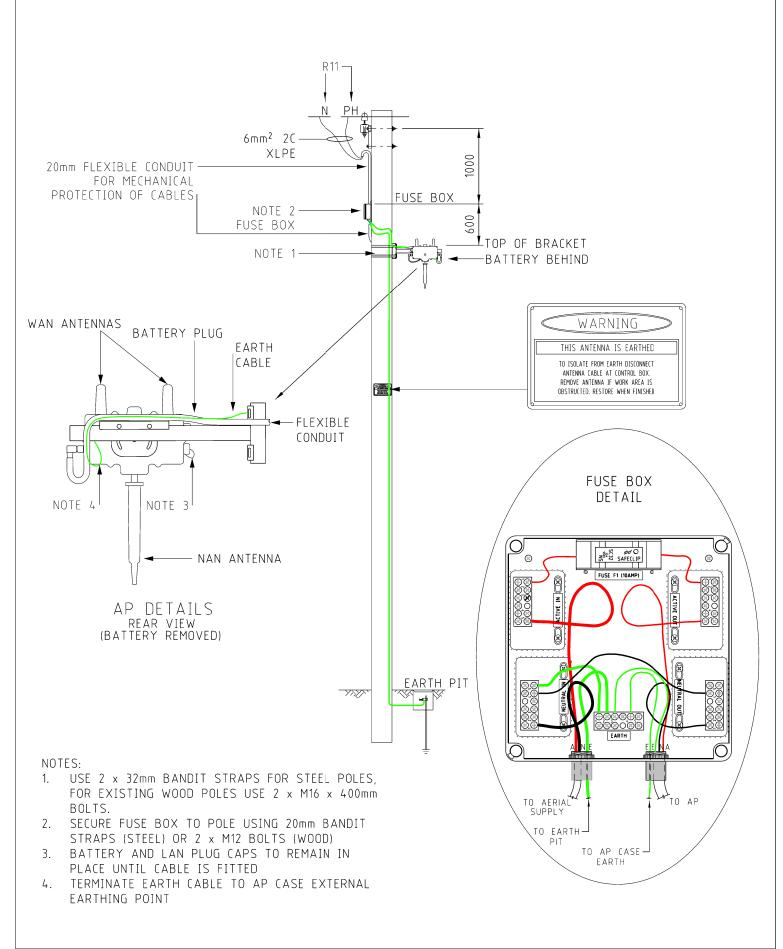
## Part 9 – Miscellaneous – Drawing Register

Number	Description
<u>M1-1</u>	SSN Network Device with LV Aerial Supply (ABC) Arrangement
<u>M1-2</u>	SSN Network Device with LV Aerial Supply Arrangement (9.5m Pole)
<u>M1-3</u>	SSN Network Device with LV Aerial Supply Arrangement (11m Pole)
<u>M1-4-1</u>	SSN Network Device with Street Light Supply Class I Arrangement
<u>M1-4-2</u>	SSN Network Device with Street Light Supply Class I & II Hybrid Arrangement
<u>M1-6</u>	SSN Network Device with LV Kiosk (Type 1) Supply Arrangement (Above 100km Distance) – Street Light Pole
<u>M1-7</u>	SSN Network Device with LV Kiosk (Type 1) Supply Arrangement (Above 100km Distance) – Street Light Pole
<u>M3-1</u>	Pole Top Switch or Isolator Ground Clearing Details
<u>M3-2</u>	Expulsion Type Drop Out Fuse Ground Clearing Details
<u>M5</u>	WAPOL Camera Bracket Streetlight Attachment
<u>M6</u>	Overhead Fault Indicator Solar Connection

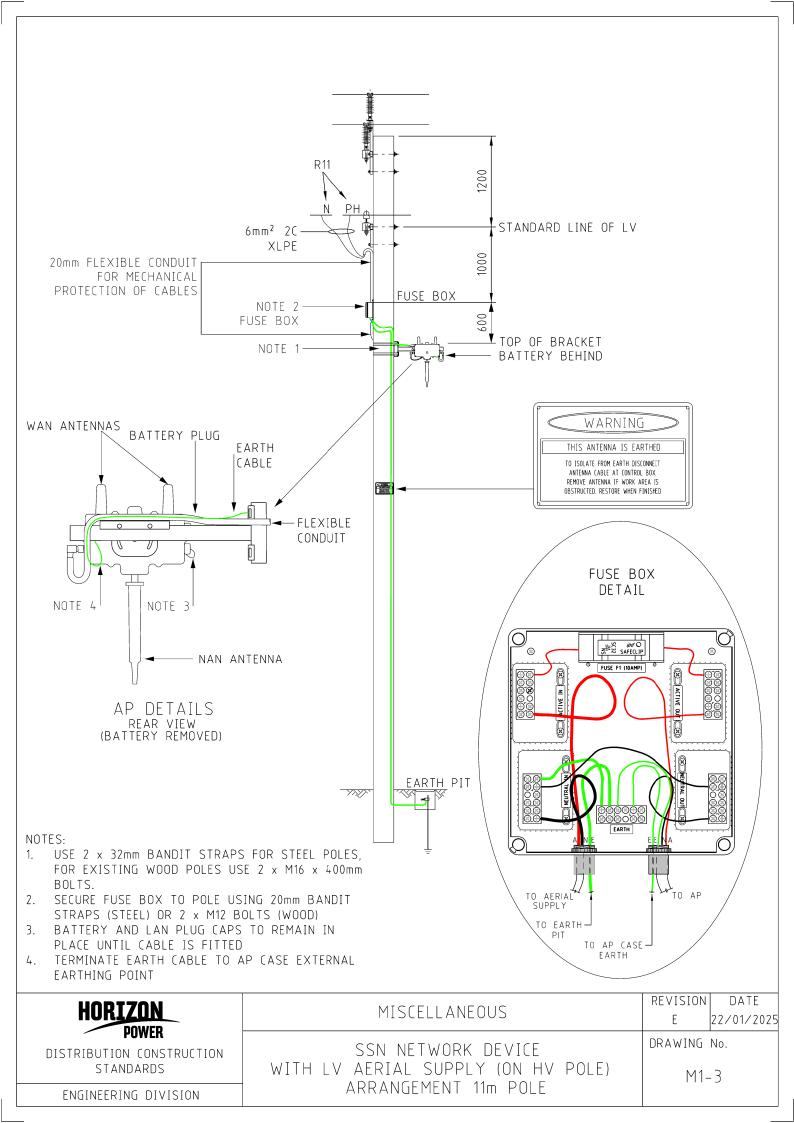


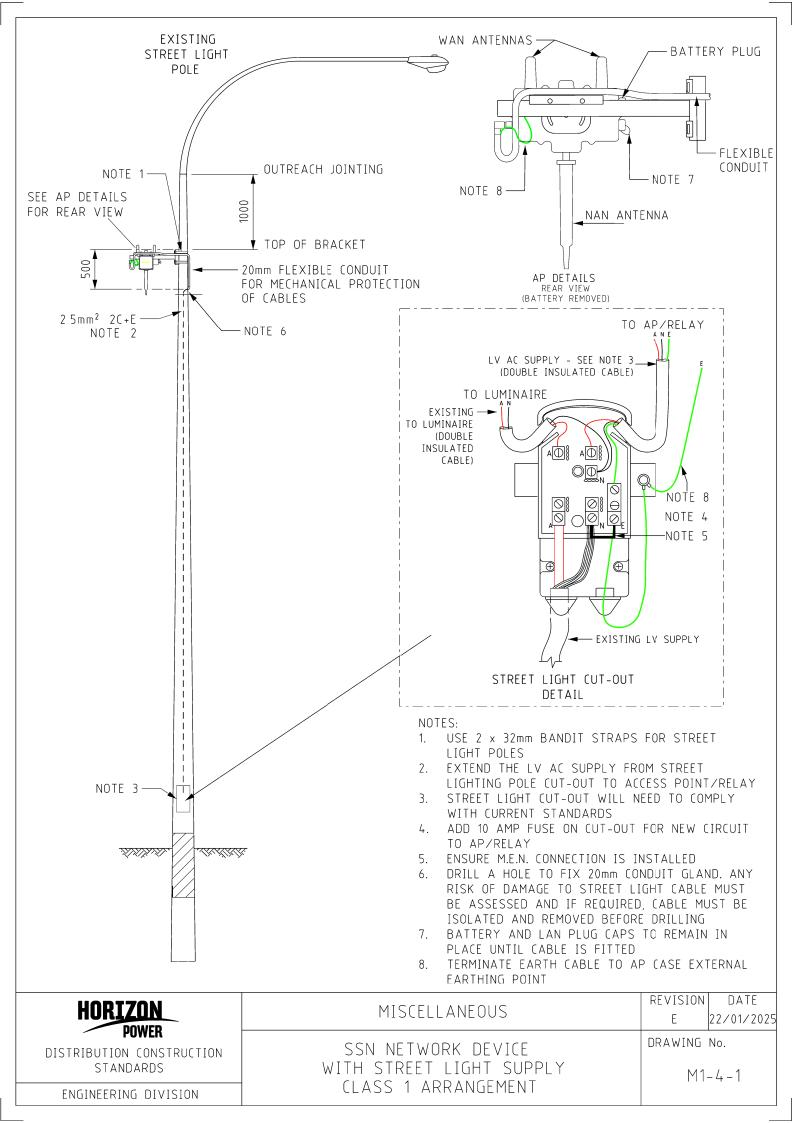


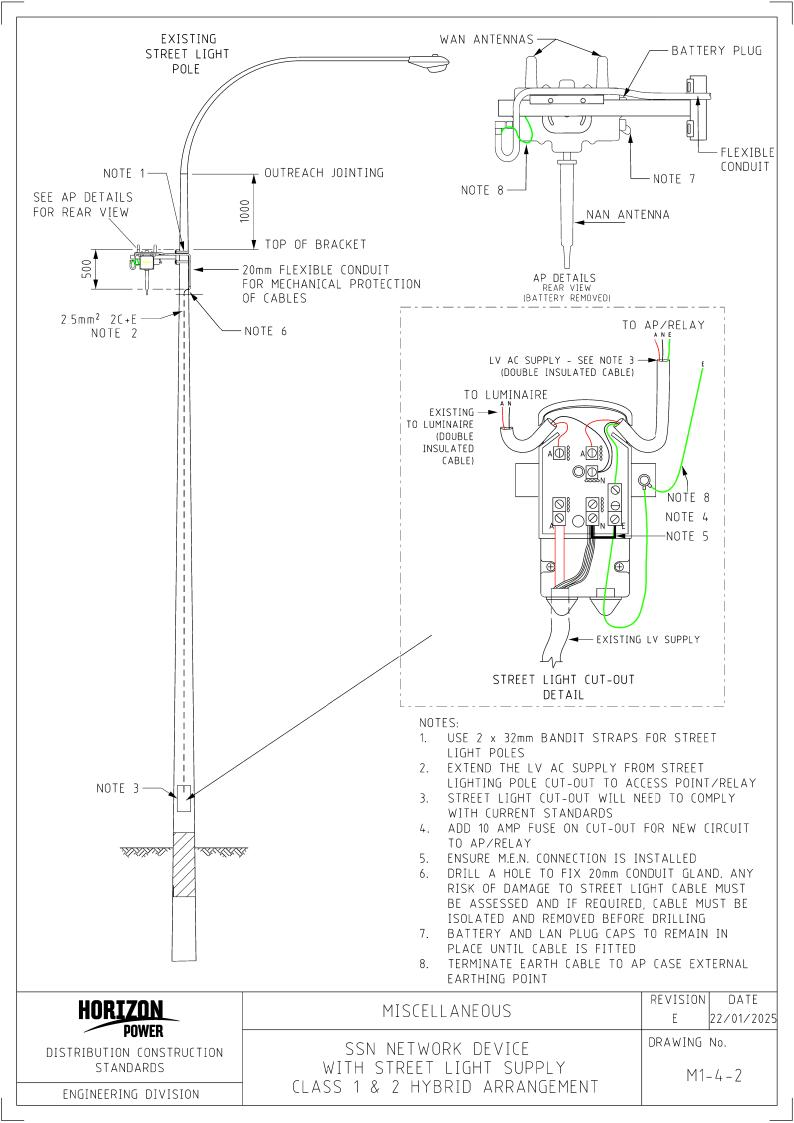
HORIZON POWER	MISCELLANEOUS	REVISION E	DATE 22/01/2025
DISTRIBUTION CONSTRUCTION STANDARDS	SSN NETWORK DEVICE WITH LV AERIAL SUPPLY (ABC)	DRAWING M1-	
ENGINEERING DIVISION	ARRANGEMENT		

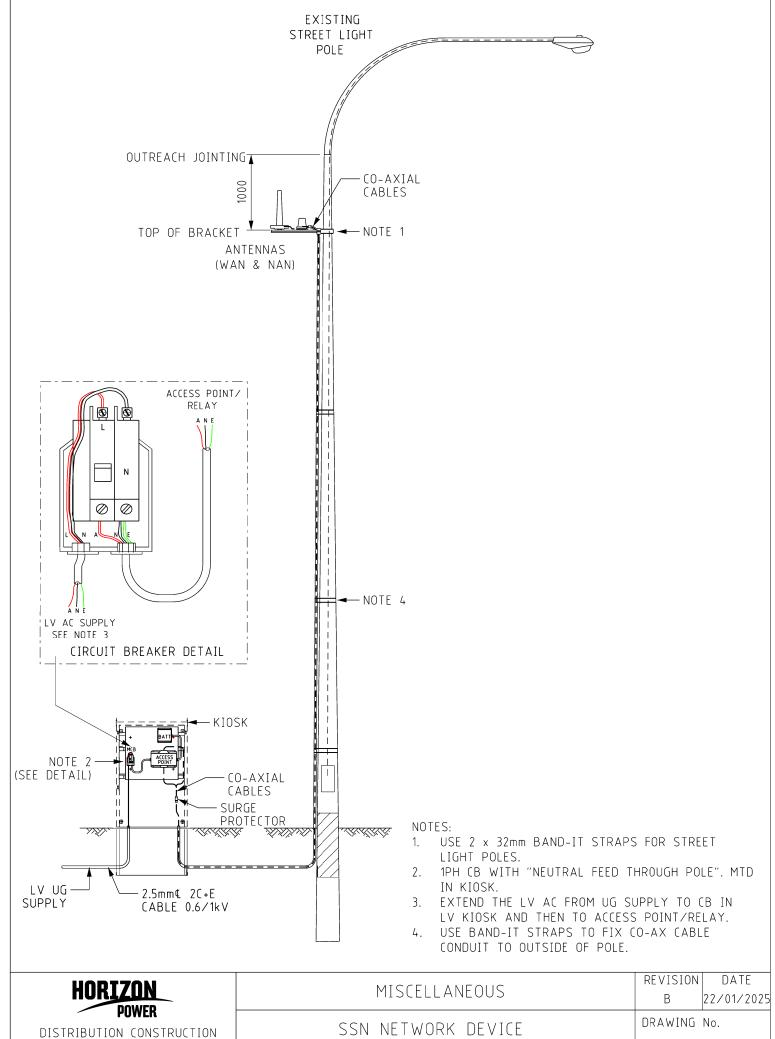


HORIZON	MISCELLANEOUS	REVISION E	DATE 22/01/2025
POWER  DISTRIBUTION CONSTRUCTION STANDARDS	SSN NETWORK DEVICE WITH LV AERIAL SUPPLY ARRANGEMENT	DRAWING M1-	
FNGINFERING DIVISION	9.5m POLE		



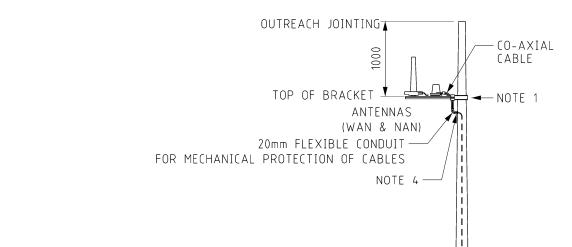


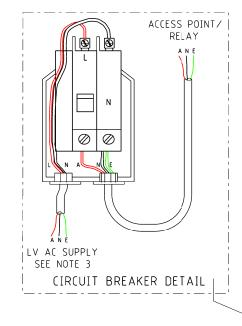




HORIZON POWER	MISCELLANEOUS	B 22/01/2025
DISTRIBUTION CONSTRUCTION	SSN NETWORK DEVICE	DRAWING No.
STANDARDS	WITH LV KIOSK (TYPE-1) SUPPLY ARRANGEMENT (ABOVE 100kM DISTANCE)	M1-6
ENGINEERING DIVISION	THE TOTAL PROPERTY OF THE PROP	









LV UG

SUPPLY

KIOSK

CO-AXIAL

XXXXX

CABLES

SURGE PROTECTOR

*X*v.X/X/X

2.5mm4 2C+E CABLE 0.6/1kV

NOTES:

 USE 2 x 32mm BANDIT STRAPS FOR STREET LIGHTING POLES.

2. 1PH CB WITH "NEUTRAL FEED THROUGH POLE". MTD IN KIOSK.

3. EXTEND THE LV AC SUPPLY FROM LV UG CABLE TO CB IN LV KIOSK AND THEN TO ACCESS POINT/RELAY.

4. DRILL A HOLE TO FIX 20mm RUBBER SEAL.

HORIZON POWER
------------------

DISTRIBUTION CONSTRUCTION STANDARDS

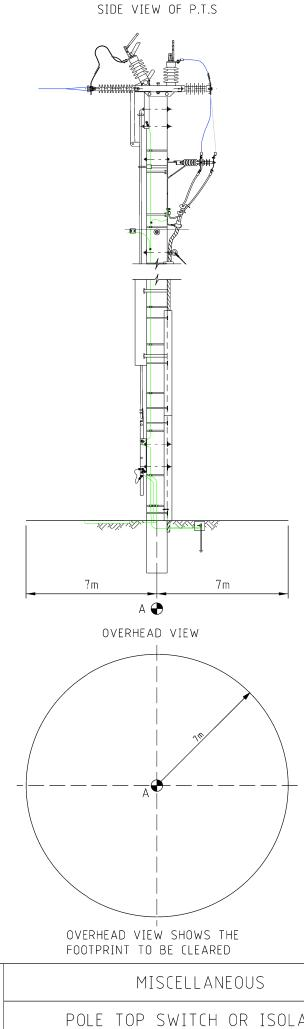
ENGINEERING DIVISION

MISCELLANEOUS

SSN NETWORK DEVICE WITH LV KIOSK (TYPE-1) SUPPLY ARRANGEMENT (ABOVE 100kM DISTANCE) REVISION DATE
B 22/01/2025

DRAWING No.

M1 - 7

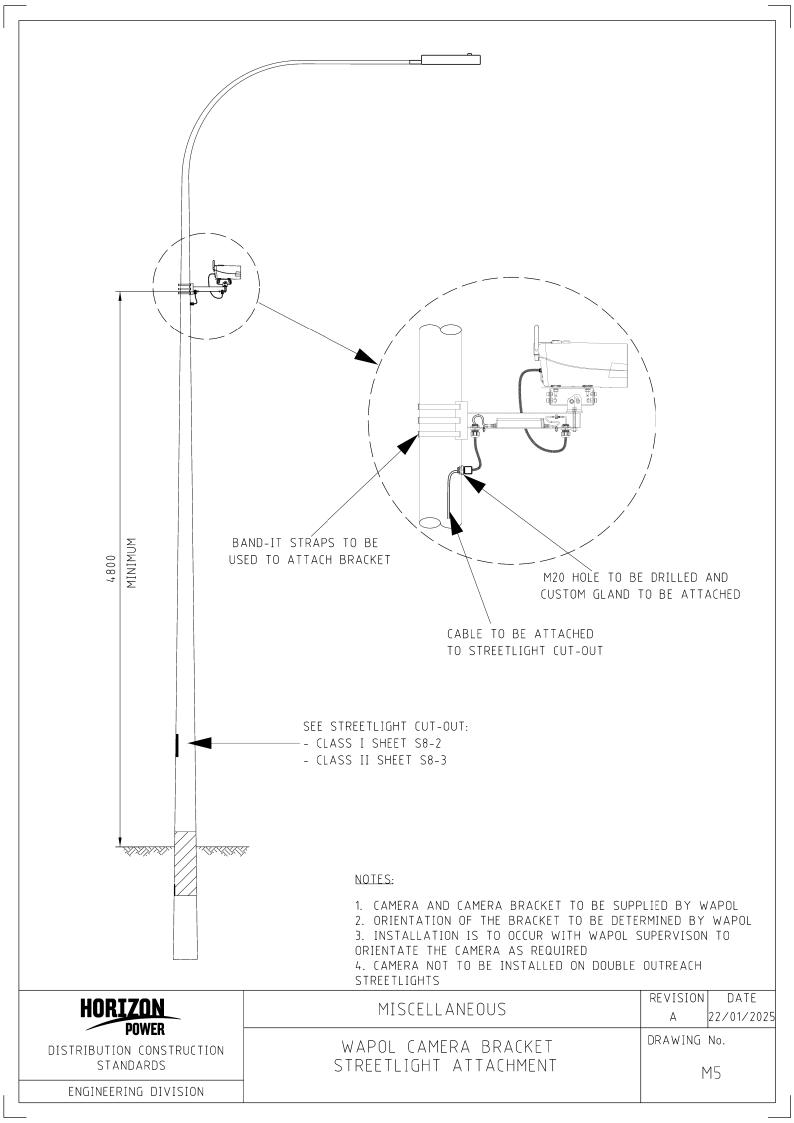


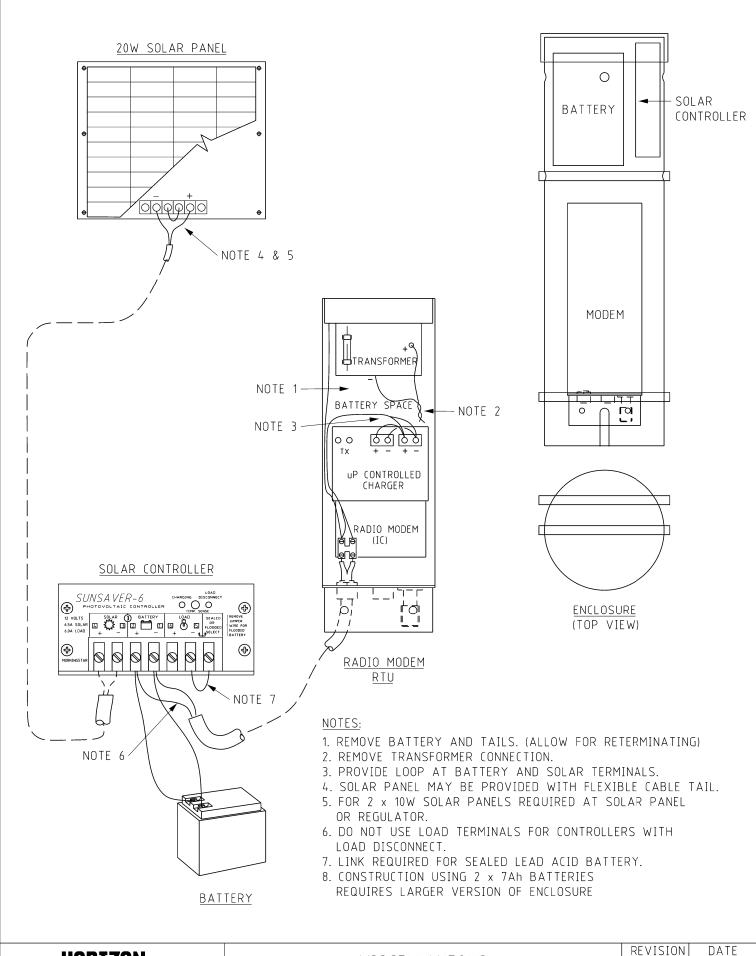
HORIZON POWER	MISCELLANEOUS	REVISION C	DATE 22/01/2025
DISTRIBUTION CONSTRUCTION STANDARDS	POLE TOP SWITCH OR ISOLATOR GROUND CLEARING DETAILS	DRAWING M.	No. 3 – 1
ENGINEERING DIVISION			

CASE 1: THREE PHASE POLE CASE 2: SINGLE PHASE POLE 8m OUTSIDE PHASE 8m POLE - POLE X = DISTANCE FROM CENTRE OF Y = 3m FROM CENTRE OF POLE POLE TO OUTSIDE PHASE + 3m NOTE:

- 1. POINT A SHALL BE DETERMINED BY FOLLOWING A LINE FROM THE FUSE TO THE GROUND ALONG THE ANGLE OF THE FUSE.
- 2. FOR THREE-PHASE POLES, POINT A SHALL BE DETERMINED FROM CENTRE PHASE.

	UODT70N	MICCELLANEOUC	REVISION DATE
	HORIZON POWER	MISCELLANEOUS	C 22/01/2025
	DISTRIBUTION CONSTRUCTION STANDARDS	EXPULSION TYPE DROPOUT FUSE GROUND CLEARING DETAILS	DRAWING No.
	ENGINEERING DIVISION		





HORIZON POWER	MISCELLANEOUS	REVISION A	DATE 22/01/2025
DISTRIBUTION CONSTRUCTION STANDARDS	OVERHEAD FAULT INDICATOR SOLAR CONNECTION	DRAWING	No. 16
ENGINEERING DIVISION			